

Earth-Rite® MGV

Mobile Ground Verification System









The Earth-Rite® Mobile Ground Verification system (MGV) is a unique, patented technology designed to provide automatic confirmation of a positive electrostatic ground connection for trucks collecting and transferring flammable / combustible products.

product related query or a request for quotation.

Vacuum trucks and tank trucks, including their hoses and hose connections, are susceptible to static charge accumulation during the transfer of product into or out of the truck's containment system. This accumulation of static charge is equivalent to a hidden source of ignition and if discharged as a static spark can lead to the ignition of the product or the atmosphere in which the truck and material handling team is operating.

To eliminate the risk of incendive static spark discharges the API standard 2219: Safe Operation of Vacuum Trucks in Petroleum Service recommends that vacuum

truck operators transferring flammable and combustible product in hazardous locations must fully ground the truck prior to any other task in the transfer operation by connecting the truck to a "proven ground source".

The Earth-Rite MGV is designed to enable operators establish safe grounding of their vehicle in accordance with this standard.



Earth-Rite MGV Mobile Grounding Verification System

Typical Grounding Applications:

- > Cleaning & material recovery operations for on-site cleaning of storage tanks and chemical spills.
- > Transporting chemicals to various stages of production on chemical manufacturing sites.
- > Transporting flammable product to external sites where installed grounding systems are
- > Hazmat Recovery operations recovering flammable spillages following transportation and loss of containment incidents.

Newson Gale | For over 30 years Newson Gale has been supplying the chemical and processing industry worldwide with its market leading range of static control products ensuring people and plant are protected from static related fires and explosions.



The **Earth-Rite** MGV system performs two system checks which ensures the vehicle can dissipate static charges for the duration of the transfer process.

1. Static Ground Verification

The MGV system ensures the connection resistance of the object that is identified as the ground source to earth, is low enough to safely dissipate static charges from the truck.

2. Continuous Ground Loop Monitoring

When the Static Ground Verification process is confirmed, the MGV system continuously monitors the connection resistance of the truck to this verified grounding point for the duration of the transfer process. This connection resistance must be maintained at 10 ohms (or less) for the duration of the transfer process.

Two output contacts located in the control unit of the MGV system can interlock with pumps or other control devices to prevent transfer operations should a static ground connection fail to be established or maintained for the transfer process.

Easy and quick Operation

Removing the need for taking manual resistance readings or interacting with complex system interfaces the operator activates the system by simply connecting the system's grounding clamp to a site designated grounding point, buried metal structure (pipes, storage tanks) or temporary points like buried grounding rods.

When the **Static Ground Verification** and **Continuous Ground Loop Monitoring** checks are positive, a cluster of attention grabbing green LEDs pulse continuously informing the operator that the truck is securely grounded.




The Earth-Rite MGV static grounding system can be mounted on vacuum trucks and tank trucks.

System Installation


- > The MGV system is powered by the vehicle's primary 24 V or 12 V battery supply with the control unit mounted on the truck chassis.
- > The system can be interlocked with the onboard pump, vehicle mounted strobe lights or audible alarms to provide material handlers with additional levels of security.



Quick release static grounding clamp supplied with the Earth-Rite MGV attached to buried rod.



Static Ground Verification check



Continuous Ground Loop Monitoring check



The Earth-Rite® MGV forms part of the Earth-Rite® range of Static Grounding and Bonding Equipment available from Newson Gale.



Technical Specification

GRP (Class I, II, III - Div. 2 installations)

Power Supply	& Monito	ring-Unit
--------------	----------	-----------

Power supply	12 V or 24 V DC	
Power rating	10 watt	
Ambient temperature range	-13°F to +131°F	
Ingress protection	Type 4X (IP 66)	
Weight	4.4 lb (2 kgs) nett	
Construction	Static Dissipative Glass Reinforced Polyester	
Monitoring circuit	Intrinsically safe	
Operational ground series resistance	Nominally ≤10 Ohm	
Output Relay Contact Rating	2 off dry contacts, 250 V AC, 5 A, 500 VA max resistive 30 V DC, 2 A, 60 W max resistive	
Cable Entries	7 x M20 (4 plugged)	

Junction Box/Stowage Point

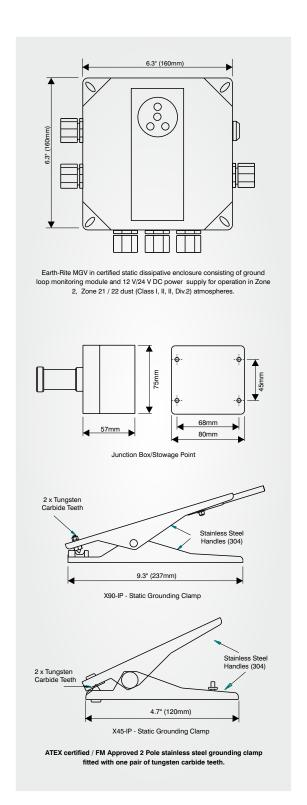
Enclosure Material	GRP with carbon loading
Terminals	2 x AWG #14 (2.5mm²) conductor capacity
Cable Entries	1 x M20
Clamp Cable Connection	Quick Connect

Grounding Clamp

Clamp Design	2 pole with tungsten carbide teeth
Body	Stainless steel
Certification	Ex II 1 GD T6
Approval	FM Approved

Spiral Cable

Cable	Blue Cen-Stat Hytrel sheath (Static dissipative, chemical & abrasion resistant)
Conductors	2 x AWG #18 copper
Length	50 ft. extended (optional cable reel and additional lengths of Hytrel cable available - please inquire)





Hazardous Area Certification

Europe / International:

Ex nA nC [ia] IIC T4 Gc(Ga) (gas & vapour). Ex tb IIIC T70°C Db (combustible dusts). $Ta = -40^{\circ}C \text{ to } +55^{\circ}C.$ IECEx SIR 09.0097 IECEx certifying body: SIRA.

ATEX

⟨□ II 3(1) G Ex II 2D Ex nA nC [ia] IIC T4 Gc(Ga) Ex tb IIIC T70°C Db Ta = -40°C to +55°C. Sira 09ATEX2247 ATEX Notified Body: SIRA.

North America:

NEC 500 / CEC (Class & Division)

Associated Equipment [Ex ia] for use in Class I, Div. 2, Groups A, B, C, D; Class II, Div. 2, Groups E, F, G Class III, Div. 2,

Providing Intrinsically Safe circuits for Class I, Div. 1, Groups A, B, C, D; Class II, Div. 1, Groups E, F, G; Class III, Div. 1;

When installed per Control Dwg; ERII-Q-10165 cCSAus Ta = -25°C to +55°C. $Ta = -13^{\circ}F \text{ to } +131^{\circ}F.$

OSHA recognised NRTL: CSA.

NEC 505 & 506 (Class & Zoning)

Class I, Zone 2, (Zone 0), AEx nA[ia] IIC T4 (gas & vapour). Class II, Zone 21, AEx tD[iaD] 21, T70°C, (combustible dusts).

CEC Section 18 (Class & Zoning)

Class I, Zone 2 (Zone 0) Ex nA[ia] IIC T4 DIP A21, IP66, T70°C

Additional Certification

Safety Integrity Level:	SIL 2 (in accordance with IEC/EN 61508).	
SIL assessment body:	Exida	
EMC Tested:	to EN 61000-6-4, EN 61000-6-2	
	FCC - Part 15 (Class B)	









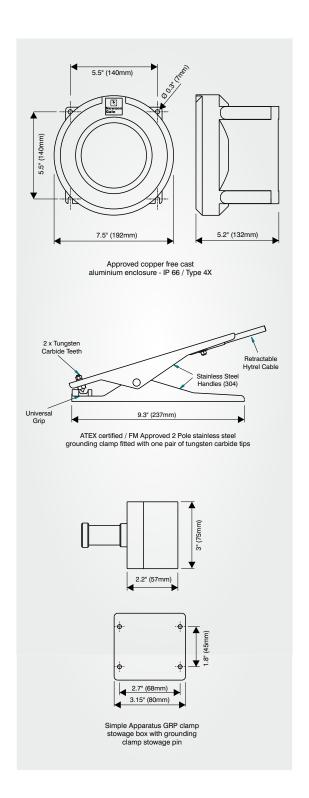


Technical Specification and Certification Data

XP (Class I, II, III - Div. 1 Installation)

Manitarina unit

Monitoring unit		
Power supply	12 V or 24 V DC	
Power rating	10 watt	
Ambient temperature range	-40°F to +122°F (-40°C to +50°C)	
Ingress protection	Type 4X (IP 66)	
Weight	9.9 lbs (4.5 kgs) nett	
Construction	Copper-free cast aluminium	
Monitoring circuit	Intrinsically safe	
Operational Series Ground Resistance	Nominally ≤10 Ohm	
Output Relay Contact Rating	2 off dry contacts, 250 V AC, 5 A, 500 VA max resistive 30 V DC, 2 A, 60 W max resistive	
Cable Entries	7 x ¾" NPT (Supplied with 4 stopper plugs)	
Junction Box/Stowage Point		
Enclosure Material	GRP with carbon loading	
Terminals	2 x AWG #14 conductor capacity	
Cable Entries	1 x M20	
Clamp Cable Connection	Quick Connect	
Grounding Clamp	O and a with two material and the other	
Clamp Design	2 pole with tungsten carbide teeth	
Body	Stainless steel	
Certification	Ex II 1 GD T6	
Approval	FM Approved	
Spiral Cable		
Cable	Blue Cen-Stat Hytrel sheath (Static dissipative, chemical & abrasion resistant)	
Conductors	2 x AWG #18 copper	
Length	50 ft. (15 m) extended (optional cable reel and additional lengths of Hytrel cable available - please inquire)	





Hazardous Area Certification

Europe / International:

IECEx

Ex d[ia] IIC T6 Gb(Ga) (gas & vapour). Ex tb IIIC T80°C IP66 Db (combustible dusts). $Ta = -40^{\circ}C \text{ to } +55^{\circ}C.$ IECEx SIR 09.0018 IECEx certifying body: SIRA.

ATEX

⟨□⟩ II 2(1)GD Ex d[ia] IIC T6 Gb(Ga) Ex tb IIIC T80°C IP66 Db $Ta = -40^{\circ}C \text{ to } +55^{\circ}C.$ Sira 09ATEX2047 ATEX Notified Body: SIRA.

North America:

NEC 500 / CEC (Class & Division)

Associated Equipment [Ex ia] for use in

Class I, Div. 1, Groups A, B, C, D; Class II, Div. 1, Groups E, F, G; Class III, Div. 1, Providing intrinsically safe circuits for Class I, Div. 1, Groups A, B, C, D; Class II, Div. 1, Groups E, F, G; Class III, Div. 1, When installed per Control Dwg; ERII-Q-10110 cCSAus Ta = -40°C to +50°C. $Ta = -40^{\circ}F \text{ to } +122^{\circ}F.$

OSHA recognised NRTL: CSA.

NEC 505 & 506 (Class & Zoning)

Class I, Zone 1 [0] AEx d[ia] IIC T6 Gb(Ga) (gas & vapour). Class II, Zone 21 [20] AEx tD [iaD] 21 T80°C (combustible dusts).

CEC Section 18 (Class & Zoning)

Class I, Zone 1[0] Ex d[ia] IIC T6 Gb(Ga) DIP A21, IP66, T80°C

Additional Certification

Safety Integrity Level: SIL 2 (in accordance with IEC/EN 61508).

SIL assessment body: **EMC Tested:** to EN 61000-6-4, EN 61000-6-2 FCC - Part 15 (Class B)









System Options

Newson Gale supplies a range of product options that enhance the control and general safety of transfer processes and aid engineers with system installations and routine system service checks. Contact Newson Gale or your local Newson Gale representative for more information on the range of options available.

Portable Static Grounding Kit

A quick and easy to use grounding kit which may be swiftly deployed in emergency or combustible material transfer operations where pre-existing designated grounding points are not available or accessible.

The portable grounding kit combines multiple shortened grounding rods (14" long) with surface wire grounding techniques to provide acceptably low resistance for static grounding requirements in field operations.

The flexible array of interconnected grounding rods is inserted into the soil at specified intervals to maximize the capacity to safely dissipate static electricity from mobile trucks, service vehicles and other equipment.

- > Kit includes multiple rods, surface grounding wires, ground tab and driver tool.
- > Quick and easy to install and retrieve.
- > Static Grounding Canvas Kit Bag for Portable Grounding Kit and Cen-Stat™ Clamps, Assemblies and Tools.



Portable static grounding kit Product Code: SWGKP1

VESM02 Retractable Cable Reel

The VESM02 Retractable Cable Reel is supplied for grounding system installations where customers want to ensure the grounding clamp and cable are returned to the static grounding system by operators and drivers on completion of the product transfer process. The VESM02 Reel can be used in conjunction with the Earth-Rite RTR, Earth-Rite MGV and Earth-Rite PLUS.

- > Certified for ATEX Zone 1 and 21 hazardous areas.
- > Self-retracting with up to 15 m (50 ft.) of Hytrel® protected cable.
- > Silver plated ultra low resistance slip ring contacts.



VESM02 Retractable Cable ReelProduct Code: VESM02.



Earth-Rite MGV Tester

This Tester provides competent electrical personnel with the ability to confirm that the functional characteristics of the Earth-Rite MGV static grounding system are working to parameters that will confirm a truck is safely grounded when deployed in the field. The easy to use tester enables the user to "dial in" a number of settings via a pair of rotary switches that indicate the MGV system is fit for use. The Tester should be used during the installation of MGV systems and during scheduled maintenance for trucks on which MGV systems are installed.

Functional Parameter Tests:

> Static Ground Verification

Ensures the MGV only goes permissive on a value of resistance to True Earth that is capable of dissipating static charges safely.

> Continuous Loop Monitoring

Ensures the MGV system only goes permissive when the connection resistance between the truck and ground source is 10 ohms or less.

> Clamp and Cable test

Ensures good continuity in the circuit through the grounding clamp teeth, conductors and Quick Connect.



Earth-Rite MGV Tester Product Code: ER2/CRT.



Inquiry > Click here to submit a product related query or a reques for quotation.

Application Spotlight Mobile Ground Verification for Trucks

How can I safely ground my truck in places where there's no grounding system to do it for me?

Trucks transferring flammable products require static grounding protection to prevent the build-up of static electricity on the truck or equipment, like hoses, that are connected to the truck. If static electricity is allowed to build up on the truck the discharge of a static spark becomes a very real, but unseen, ignition hazard. In terminals equipped with loading racks, static grounding systems ensure static electricity cannot accumulate on the truck during loading or unloading.

However, many trucks recovering or transporting flammable product conduct transfer operations in locations where static grounding systems are not present. This is mostly due to the nature of the operation, which could range from cleaning out a storage tank to delivering product to sites where grounding systems are not installed at the product delivery point.

In situations where grounding system are not present, grounding is usually achieved with a cable reel that bonds the truck to what is assumed to be a functional grounding point. However, it is impossible for a bonding reel to determine if the grounding point will in fact transfer electrostatic charges to ground. It is also not possible to monitor the truck's connection to the grounding point for the duration of the transfer operation, which is risky as the driver will not know if the grounding clamp connection is compromised unless he has a visual confirmation of this.

A truck mounted system like the Earth-Rite MGV removes any risk of "false" grounding points being mistakenly used by the driver. By simply connecting the MGV's clamp to the grounding point, the MGV automatically verifies if the grounding point has a connection to the general mass of the Earth that will prevent the build of static charges on the truck. Not only does the MGV ensure the truck is connected to a true Earth ground, it also monitors the truck's connection to the verified ground for the duration of the transfer operation. Structures and equipment that are in permanent contact with the ground (e.g. support beams, motor casings, and fences) can be tested to provide a grounding point for the truck. Even in situations where such options are not present a temporary ground can be tested and established with a set of ground rods.

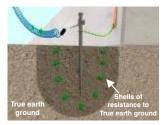
Should the MGV detect a compromised ground connection two volt-free (dry) contacts facilitate the shutdown of the transfer operation, preventing the generation, and subsequent accumulation, of static electricity. This feature, combined with the bright attention grabbing LED ground status indicators, ensure the safety of the operation is enhanced well above the levels provided by basic bonding reels.



Trucks transferring flammable products do not always have access to a static grounding system.



The truck mounted grounding system, the Earth-Rite MGV, tests grounding points to ensure they are capable of grounding trucks.



The Earth-Rite MGV, ensures the resistance to True Earth is low enough to safely ground the truck.





Product Ordering Codes

Ordering Code **Product Description** MGVP1UD7A4-KB ER MGV System with GRP Enclosure + X90IP stainless steel clamp + 50 ft. retractable Hytrel spiral cable + junction box with Quick Connect. (Option to use additional 50 ft. of retractable spiral cable - ask for more details*). MGVP1UD4A7-KB ER MGV System with GRP Enclosure + X90IP stainless steel clamp + M02 cable reel with 50 ft. of Hytrel cable. (Additional lengths of cable are not permitted with the M02 reel). MGVMUD7A4-KB ER MGV System with XP Enclosure + X90IP stainless steel clamp + 50 ft. retractable Hytrel spiral cable + junction box with Quick Connect (Option for additional 50 ft. of retractable spiral cable - ask for more details*). MGVMUD4A7-KB ER MGV System with XP Enclosure + X90IP stainless steel clamp + M02 Cable Reel with 50 ft. Hytrel cable. (Additional lengths of cable cannot be used with the M02 cable reel). ER2/CRT ER MGV Tester for ER MGV System installation, commissioning and servicing. SWGKP1 Portable static grounding kit.

Contact Us > Your inquiry will be processed rapidly via our webform enquiry service. If you would prefer to call us, or e-mail us, please use the contact details provided below.

During product transfer operations the body of the truck is normally situated in Zone 2 / Class I, Div. 2 locations or lower risk areas and these codes reflect the MGV supplied in static dissipative, impact tested, GRP enclosures. If the MGV system is likely to be situated in Zone 1 / Class I, Div.1 locations during transfer operations the MGV can be supplied in an Ex(d) / XP flameproof enclosure. Please contact your local Newson Gale office or Newson Gale sales representative for more information.